


Technical Data Data Sheet N2106, Rev. -





RB521M5 Schottky Barrier Diode



Features

- Low current rectification
- Low forward voltage
- SOD523 Micro SMD package
- RoHS compliant
- All SMC parts are traceable to the wafer lot
- Additional testing can be offered upon request

Circuit Diagram



Mechanical Characteristics

Case: SOD-523, Molded plastic
Matte Tin (Sn) Lead finish
Polarity: Cathode Band

Weight: 0.002 grams(approx)

Maximum Ratings @T_A=25°C unless otherwise specified

Characteristic	Symbol	Limits	Unit
Non- Repetitive Peak Reverse Voltage	V _{RM}	30	V
Peak Repetitive Reverse Voltage Working Peak Reverse Voltage DC Blocking Voltage	V _{RRM} V _{RWM} V _R	30	V
Continuous Forward Current	Io	100	mA
Non-Repetitive Peak Forward Surge Current @t=8.3ms	I _{FSM}	0.5	А
Junction and Storage Temperature Range	T _J , T _{STG}	-55 to +125	°C

Electrical Characteristics @TA=25°C unless otherwise specified

Characteristic	Symbol	Min	Max	Units	Test Condition
Breakdown Voltage*	V_{BR}	30	-	٧	@I _R =100uA
Forward Voltage*	V _{FM}	-	0.35 0.40	V	@I _F =10mA @I _F =20mA
Reverse Leakage Current*	I _{RM}	-	10 50	uA	@V _R =10V @V _R =30V

^{*} Pulse width < 300 μ s, duty cycle < 2%

- China Germany Korea Singapore United States
 - http://www.smc-diodes.com sales@ smc-diodes.com •

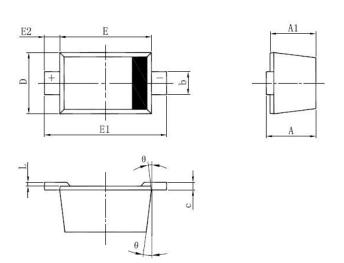


Technical Data Data Sheet N2106, Rev. -



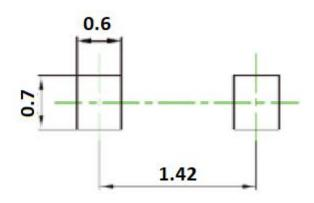


Mechanical Dimensions SOD-523



SYMBOL	Millimeters		Inches		
STIVIBUL	Min.	Max.	Min.	Max.	
Α	0.510	0.770	0.020	0.031	
A 1	0.500	0.700	0.020	0.028	
b	0.250	0.350	0.010	0.014	
С	0.080	0.200	0.003	0.008	
D	0.700	0.850	0.028	0.033	
E	1.100	1.300	0.043	0.051	
E1	1.500	1.700	0.059	0.067	
E2	0.200 REF		0.008 REF.		
L	0.010	0.070	0.001	0.003	
θ	7° REF		7° REF		

Land Pattern Recommendation SOD-523 (Millimeters)



Tolerance: ±0.05mm

Ordering Information

Device	Package	Shipping
RB521M5	SOD-523	8000pcs / reel

For information on tape and reel specifications, including part orientation and tape sizes, please refer to our tape and reel packaging specification.

Marking Diagram



F =Marking code

- China Germany Korea Singapore United States
 - http://www.smc-diodes.com sales@ smc-diodes.com •

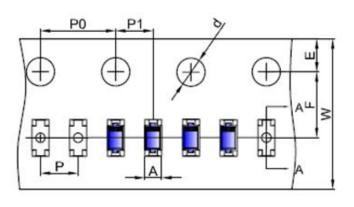


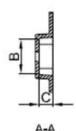
Technical Data Data Sheet N2106, Rev. -





Carrier Tape & Reel Specification SOD-523





SYMBOL	Millimeters		
	Min.	Max.	
Α	0.85	0.95	
В	1.89	1.99	
С	0.68	0.78	
d	1.40	1.60	
E	1.65	1.85	
F	3.40	3.60	
Р	1.90	2.10	
P0	3.90	4.10	
P1	1.90	2.10	
W	7.90	8.30	

DISCLAIMER:

- 1- The information given herein, including the specifications and dimensions, is subject to change without prior notice to improve product characteristics. Before ordering, purchasers are advised to contact the SMC Diode Solutions sales department for the latest version of the datasheet(s).
- 2- In cases where extremely high reliability is required (such as use in nuclear power control, aerospace and aviation, traffic equipment, medical equipment, and safety equipment), safety should be ensured by using semiconductor devices that feature assured safety or by means of users' fail-safe precautions or other arrangement.
- 3- In no event shall SMC Diode Solutions be liable for any damages that may result from an accident or any other cause during operation of the user's units according to the datasheet(s). SMC Diode Solution assumes no responsibility for any intellectual property claims or any other problems that may result from applications of information, products or circuits described in the datasheets.
- 4- In no event shall SMC Diode Solutions be liable for any failure in a semiconductor device or any secondary damage resulting from use at a value exceeding the absolute maximum rating.
- 5- No license is granted by the datasheet(s) under any patents or other rights of any third party or SMC Diode Solutions.
- 6- The datasheet(s) may not be reproduced or duplicated, in any form, in whole or part, without the expressed written permission of SMC Diode Solutions.
- 7- The products (technologies) described in the datasheet(s) are not to be provided to any party whose purpose in their application will hinder maintenance of international peace and safety nor are they to be applied to that purpose by their direct purchasers or any third party. When exporting these products (technologies), the necessary procedures are to be taken in accordance with related laws and regulations..